E-Learning Module Assessment Criteria

This document is meant for the Online Curriculum Developers to use as an evaluation rubric when you develop any e-learning module. Ultimately, before the module is approved for e-learning transaction, the e-learning Curriculum Team will assess the appropriateness of the e-learning module against the e-learning assessment rubric, which is based on the evaluation criteria given in this document.

Any Module must obtain a minimum of a rating score of 3 for it to be approved for transaction.

Contents

Criterion 1: Compulsory Features for any E-learning Module	5
1.1 - Accessible and Current Module Outline	5
1.2 - Program Goals and Objectives	6
1.3 - Module Objectives or Intended Learning Outcomes	6
1.4 - Instructor Contact Information, Availability and Timing of Instructor Response	6
1.5 - List of Textbooks, Hardware, Software and Required Materials	6
1.6 - Specific Module Requirements and Module Policies	6
1.7 - Sequential List of Assignments with Due Dates	7
1.8 - Grading Procedure and Grading Scale	7
1.9 - Class Participation and Attendance Policy	7
1.10 - Module ground rules	7
Online Module Ground Rules	7
1.11 - Online Module Resources are Current and Available	8
1.12 - Instructional Material	8
1.13 - Instrument for Student/Student and Student/Faculty Interaction	8
1.15 - Assessments	9
1.16 - Functional, Accurate Gradebook	9
1.17 - Module Respects Current Accessibility Recommendations	9
1.18 - Module hyperlinks are operational	9
Criterion 2: Organizing Materials	9
2.1. Module materials are organized by topics or learning units	9
Elements that Affect 2.1: Organization of materials	10
2.1.1. Checklists	11
2.1.2. Content Format	

2.1.3 Module Welcome Announcement	
2.1.4 Naming Conventions	13
2.1.5. Navigation Guide or Road Map	12
2.1.6. Structure of Components	15
2.2. Topics contain learning objectives and a cohesive module narrative. The purpose of all instructional material is clear	16
Elements that Effect 2.2: ELOs and Narration	17
2.2.1. Assignment Directions	17
2.2.2. Topic Narrative	18
2.2.3. Topic Introduction	19
2.2.4. Topic Conclusion	20
2.2.5. Objective Correlation	20
Criterion 3: Comprehensive Topic Content and Subject Matter Expertise	21
3.1. Topic content is comprehensive, varied, and communicates subject-matter expertise	21
Elements that Effect 3.1: Content Comprehensiveness and Subject Matter Communication	21
3.1.1. Content Comprehensiveness	21
3.1.2. Content Variety	22
3.1.3. Subject-Matter Expertise	23
3.2. Topic content is chunked according to best practices of instructional design.	24
Elements that Effect 3.2: Chunking Content according to Best Practices	24
Criteria 3.2.1: Topic Introduction: Criteria 2.2.3: Topic Introduction	25
Criteria 3.2.2: Topic Conclusion: Criteria 2.2.4: Topic Conclusion	25
Criteria 3.2.3: Naming Conventions: Criteria 2.1.4: Naming Conventions	25
Criteria 3.2.4: Navigation Guide or Road Map: Criteria 2.1.5: Navigation Guide or Road Map	25
Criteria 3.2.5: Structure of Components: Criteria 2.1.6: Structure of Components	25
3.3. Topic design takes full advantage of appropriate tools and media, which are current, supported, and readily obtainable	25

Elements that Effect 3.3: Use of Media and Media Tools	26
3.3.1. Content Item Descriptions	26
3.3.2. Feedback Statements	26
3.3.3. Gradebook	27
3.3.4. Hardware and Software Requirements	28
3.3.5. Intelligent Agents and Release Conditions	28
3.3.6. Interactive Activities (Discussions, Chats, Synchronous)	29
3.3.7. Interactive Media	29
3.3.8. Media Hosting	30
3.3.9. Media Length	30
3.3.10. Media Recording Quality	31
3.3.11. News Tool	31
3.3.12. Rubrics	32
4.1. Assessment methods are varied and provide multiple opportunities for students to measure their progress	32
Elements that Effect 4.1: Varied and Multiple Assessment Methods	33
4.1.1. Assignment Spacing	33
4.1.2. Low-Stakes Knowledge Checks	33
4.1.3. Support Options	34
Criterion 4.2: Assignment expectations are explicitly communicated, including detailed submission directions.	35
Elements that Effect 4.2 Communicating Assignments	36
Criteria 4.2.1: Assignment Directions: Refer to Criteria 2.2.1: Assignment Directions	36
Criteria 4.2.2: Assignment Examples	36
Criteria 4.2.3: Feedback Statements: Refer to Criteria 3.3.2 Feedback Statements	37
Criteria 4.2.4: Gradebook: Refer to Criteria 3.3.3: Gradebook	37
Criteria 4.2.5: Rubrics: Refer to Criteria 3.3.12: Rubrics	37

Criterion 5.1 Topic clearly demonstrates instructor presence.	37
Elements that Effect 5.1: Demonstrating Instructor Presence	38
Criteria 5.1.1. Assignment Spacing: Refer to Criteria 4.1.1. Assignment Spacing	38
Criteria 5.1.2. Topic Narrative: Refer to Criteria 2.2.2. Topic Narrative	38
Criteria 5.1.3. Topic Welcome Announcement 2.1.3: Refer to Criteria. Module Welcome Announcement	38
Criteria 5.1.4. Instructor Presence and Engagement	38
Criteria 5.1.5. Interactive Activities (Discussions, Chats, Synchronous): Refer to Criteria 3.3.6 Interactive Activities (Discussions, Characteria 5.1.5.	ts, Synchronous) 39
Criteria 5.1.6. Topic Introduction: Refer to Criteria 2.2.3 Topic Introduction	39
Criteria 5.1.7. Subject-Matter Expertise: Refer to Criteria 3.1.3: Subject Matter Expertise	39
Criterion 5.2 Topic fosters student/student and student/faculty interaction.	39
Elements that Effect 5.2: Many-way interactions	40
Criteria 5.2.1. Interactive Activities (Discussions, Chats, Synchronous): Refer to Criteria 3.3.6 Interactive Activities (Discussions, Chats,	
	40
Criteria 5.2.2. News Tool: Refer to Criteria 3.3.11 News Tools	40

Criterion 1: Compulsory Features for any E-learning Module

All Criterion 1 items are required, and should be first as either present in the module, or absent.

1.1 - Accessible and Current Module Outline

- Module Outline is current.
- o Module Outline abides by current accessible best-practices, utilizing text, heading structures, no floating text boxes, and alt tags for any images.

1.2 – Program Goals and Objectives

Students are introduced to the overall goals and objectives of the program to which this module caters for.

1.3 - Module Objectives or Intended Learning Outcomes

- ELOs are clearly listed.
- Corresponding ELOs are listed alongside the individual topics.

1.4 - Instructor Contact Information, Availability and Timing of Instructor Response

- o Instructor contact information, including email, phone and physical office if available.
- Best times and methods to contact the lecturer.
- The amount of time in which a learning can expect to receive a response.

For Example: "I attempt to respond to all communications very quickly. If I am not able to response immediately, students can expect a response with 24 hours during the week and 48 hours over the weekend."

1.5 - List of Textbooks, Hardware, Software and Required Materials

- o Insert a detailed description of the reading material expected for the module. Enter the complete textbook citation, including the ISBN and information about where students can buy or access the text. Include a picture if possible as well as relevant options such as electronic versions or required supplemental tools like CDs or publisher website keys that might be required.
- Supply a description of any special module requirements, such as knowledge of specific software, and why it is necessary for successful completion of the module. Include software required to access module material or submit assignments such as Microsoft Word, SPSS, etc. Also include any hardware requirements for the module such as cameras, lab equipment, etc.

1.6 - Specific Module Requirements and Module Policies

- Information about such as how assignments should be submitted, in what format, and using what tool or method
- o Information such as how quality will be assessed, what feedback can be expected, and how and when such feedback can be accessed.
- Other helpful information may include whether the assignment is group or singular work, templates, examples, etc.

1.7 - Sequential List of Assignments with Due Dates

This should be a simple, single sheet or table with assignments and due dates. This can link to more descriptions and assignment directions.

1.8 - Grading Procedure and Grading Scale

- Enter a statement detailing how grades for the module will be calculated, including the percentage or point value allotted to graded assignments. Include any
 extra credit options, if available, and the circumstances under which they are available to students.
- o Include the grading scale for the module.
- The grading procedure listed in the syllabus or information module should match the gradebook setup in LMS, Smart School and the MQA approved Module
 Outline

1.9 - Class Participation and Attendance Policy

- Insert a thorough module attendance policy including details on penalties for tardiness or absences and expected participation and engagement throughout the module.
- Recommended information includes expectations for participation that might be scheduled outside of regular class meetings such as field work, clinical assignments, etc. If the LMS discussion board or other electronic tools are required, detail guidelines for their appropriate use.
- If the module will require an attendance report to the MIC finances, for financial related reasons, make sure to be transparent in how that attendance will be calculated.

1.10 - Module ground rules

- List any assignment and submissions guidelines, communication expectations, testing, late and missing submission policies, and appropriate channels for support requests.
- o Example participation and communication ground rules

Online Module Ground Rules

- Participation is required
- Expected to communicate with other students in team projects
- Learn how to navigate in LMS
- Keep abreast of module announcements
- Use the assigned university email address as opposed to a personal email address
- Address technical problems immediately

- Observe module netiquette at all times. Instructor guidelines for communication by email, discussion groups, chat, and the use of web resources. Some examples of this include:
 - o Email
 - Always include a subject line.
 - Remember that without facial expressions some comments may be taken the wrong way. Be careful in wording your emails. Use of emoticons
 might be helpful in some cases.
 - Use standard fonts.
 - Do not send large attachments without permission.
 - Special formatting such as centering, audio messages, tables, html, etc. should be avoided unless necessary to complete an assignment or other communication.
 - Respect the privacy of other class members.
 - Discussion groups
 - Review the discussion threads thoroughly before entering the discussion.
 - Try to maintain threads by using the "Reply" button rather starting a new topic.
 - Do not make insulting or inflammatory statements to other members of the discussion group. Be respectful of other's ideas
 - Be patient and read the comments of other group members thoroughly before entering your remarks.
 - Be cooperative with group leaders in completing assigned tasks.
 - Be positive and constructive in group discussions.
 - Respond in a thoughtful and timely manner.

1.11 - Online Module Resources are current and Available

- Proper and easy to navigate mechanism for accessing Information for students on MIC website should be incorporated.
- You can provide your own list or use this link to a pre-built list of services and resources:

1.12 - Instructional Material

Instructional material current and present in the module.

1.13 - Instrument for Student/Student and Student/Faculty Interaction

- The module includes some method or activity for student-to-student interaction. In synchronous modules, the instrument is achieved through dynamic, live web conferences.
- o Module includes some method or activity for student-to-faculty interaction. Some examples include feedback and response methods, discussion boards, prebuild interactive media, etc.

1.15 - Assessments

o The module includes some method of assessing student learning. Assessment methods can be varied and do not need to include formal quizzes or tests.

1.16 - Functional, Accurate Gradebook

The LMS gradebook should be functional and built without calculation errors, while matching the stated grading procedure in the MQA approved program, and the module outline

1.17 - Module Respects Current Accessibility Recommendations

Beyond the syllabus in criteria 1.1, all content must response current accessibility recommendations. Foremost among these recommendations is to remove all scanned material, as the text cannot be read aloud by screen-readers.

1.18 - Module hyperlinks are operational

Web addresses often change. Ensure that all links in the module are current and operational.

Criterion 2: Organizing Materials

2.1. Module materials are organized by topics or learning units

2.1 - Level 5	2.1 - Level 4	2.1 - Level 3	2.1 - Level 2	2.1 - Level 1

- An announcement welcomes students and provides clear information for getting started, directing students to the syllabus, and module instructions.
- Module materials are organized by topics and use appropriate delivery formats such as HTML or text-based PDF formatting.
- The Module design facilitates usability from the student's perspective. Text color, font size, and type are readable and consistent throughout the module with proper headings and formats.
- Module topics, discussions, assessments, and Dropbox folders are named consistently within each tool.

- An announcement welcomes students and provides information for getting started, directing students to the syllabus and module instructions.
- Module materials are organized by topics and mostly use appropriate delivery formats such as HTML or text-based PDF formatting.
- The module design facilitates usability from the student's perspective. Text color, font size, and type are readable and consistent throughout the module with proper headings and formats in most cases.
- Module topics, discussions, assessments, and Dropbox folders are named consistently within each tool

- No welcome announcement is present, but the module has an introduction.
- Module materials are somewhat organized by topics and use appropriate delivery formats such as HTML or text-based PDF formatting.
- The module design somewhat facilitates usability from the student's perspective. Text color, font size, and type are somewhat readable and consistent throughout the module with proper headings and formats.
- Module topics, discussions, assessments, and Dropbox folders are named somewhat consistently within each tool

- No welcome announcement is present, but the module has an introduction.
- Module materials are sometimes organized by modules and use appropriate delivery formats such as HTML or text-based PDF formatting.
- The Module design facilitates usability from the student's perspective. Text color, font size, and type are somewhat readable and consistent throughout the module with proper headings and formats.
- Module topics, discussions, assessments, and Dropbox folders are sometimes named consistently within each tool.

- There is no welcome announcement or introduction in the module.
- Module materials are not organized by modules and fail to use appropriate delivery formats such as HTML or text-based PDF formatting.
- The module design does not facilitate usability from the student's perspective. Text color, font size, and type are not readable or consistent throughout the module with proper headings and formats.
- Module topics, discussions, assessments, and Dropbox folders are not named consistently within each tool.

Elements that Affect 2.1: Organization of materials

The presence and the quality in which you have developed the following elements will determine effectiveness of your organization of materials in the LMS.

- 2) Content Format
- 3) Module Welcome Announcement
- 4) Naming Conventions
- 5) Naming Guide or Road Map
- 6) Structure of Components

2.1.1. Checklists

Level 3 (Standard)	Level 4 (Good)	Level 5 (Excellent)
A level 3 checklist would be a text item or bullet list identifying all required actions for the student, easily found in a consistent place such as a module introduction.	A level 4 checklist would utilize the interactive LMS checklist tool to allow students to dynamically engage with their list	Beyond all level 4 recommendations, a quiz added checking on important concepts studied in the module asking whether student understood it or not.
Topic 1: Introduction to Business Economics		*Topic 1.Studying Business Economics Checklet Complex All trees ✓
Topic 1 Checklist	- Topic 1. Studying Business Economics Checklist Compiles All bases	B Reviewel Model Oudine Veset
Read the Handout Topic 1 Post in Topic 1 Discussion Forum before 12 December 2022. Complete the Topic 1 Quizz before 20 December 2022	@ Reviewed Module Outline	# Real Clapter 1
Complete the ropic 1 Quizz before 20 December 2022	Ø Red Gupter 1 √	∂ Rod Cupter 2 √
	g Read Chapter 2	gf Tojet Okoldist Vpr (med)

2.1.2. Content Format

Level 3 (Standard)	Level 4 (Good)	Level 5 (Excellent)
Standard online modules utilize PDF formats that can open	Utilizes HTML formats and LMS smart links	Beyond all level 4 recommendations, a quiz
natively in browsers and on mobile devices unless	wherever possible. Embed all multimedia content	added checking on important concepts studied
providing a template for student editing	into your HTML pages with context provided.	

		in the module asking whether student understood it or not. This page contains lectures, videos and clips that enhance the timeline of the module. All videos include closed captions. Some videos include interactive elements. While not graded, these questions often directly relate to the quiz questions at the end of module. Lecture script is recommended.
Introduction: why study economics? There is an old joke in business circles about laying every economist in the world end to end and never reaching a conclusion. Underlying this witticism are at least two important and interrelated questions. Why should people in the business world listen to so-called 'experts' when they seem unable to agree amongst themselves about everyday issues and events? What can businessmen and women, dealing with day-to-day problems and concerns, really learn from people who tend to operate in a world which appears to be dominated by abstract theories and ideas? Put another way, what benefits can practi-	Market Demand An essential part of production planning, businesses use market demand to estimate how many people are Market demand represents how much of a good or service consumers in the current market place are willif much held tagent antiest [b) is little tops for for a protucting odd at any given time. When companies use it to determine price level, market demand sends to follow the law of supply and dericonases when prices tall. Bill billia tranget Munketangis What is target marketting? One size fits all? NO!!	

2.1.3 Module Welcome Announcement

Level 4 (Good)	Level 5 (Excellent)
A Level 4 welcome announcement would introduce the instructor and the module, setting the tone and expectations for students and communicating important policies and procedures for the module.	Beyond all Level 4 recommendations, a welcome announcement should demonstrate the instructor's personality and enthusiasm, creating a polished, inviting presence



2.1.4 Naming Conventions

Level 4 (Good)	Level 5 (Excellent)
All of the naming conventions should be consistent in capitalization, spacing, and	Beyond all Level 4 recommendations, names should be consistent across all
punctuation and match the activities in the syllabus. Remove any dates,	tools in LMS, such as content, dropboxes, discussions, assessments, and
underscores/special characters, etc.	grade items.

→ TOPIC 3: Describing Data 2		
Lectures	-	
	-	
	-	
Supplimentary Readings	-	
Lesson 3 Reading.pdf	-	
Tutorials	-	
Tutorial 3 Nov 26, 2020 20 pts		
	-	
	-	

2.1.5. Navigation Guide or Road Map

Level 4 (Good)	Level 5 (Excellent)
A good road map will walk students through the navigation and expectations of	An excellent road map series would include guides on navigating the
the module. While this can be done with a long form guide with screenshots, a	material and specific examples or video walkthroughs on submitting
video screencast is recommended	assignments, making technical expectations for students extremely clear.
	All excellent videos should be produced at the highest quality.

Getting Start	etting Started: Welcome to Numerical and Statistical Skills								
Your Module Guide.									
Helio everyone.									
			wites out well. for most week you will have to stand arguind you assement, stand to discuss frows and complete freed and goods exercise. No will also notice that come goods exercise that you not count week to high public public part of your outertand the expirement.						
On your LMS in the home page	you will find a list assessments, and deadlines. YOu must be very	clear af your dead	diese and make sure you complete your basic scarefungly.						
Course Summary:									
in .	bek	Del dela Differ							
NeW C.20	g satismosi g satismosi	00000							
No. No. 21.222	\$ test	54% S25m							
14942.00	§ test	60 5250							
	g false								
	§ Horselin								
	S bossin's 60 a higger (trad								
	§ test								
	§ war								
	g had S sens								
	§ Westgood								
	§ Whoteport due								
			ed for you by your lecture. You will find the details in the resources provided on this veel's section are your U.S.						
We suggest that you begin with	the contents provided under this week and make sure you dea	al doubts you hav	ee See if you do not have a doubt, mading them all is important. There just might be a surpole information for you.						

2.1.6. Structure of Components

Level 4 (Good)	Level 5 (Excellent)
Level 4 structures ensure that the order of components in the module is intuitive	For added consistency, use a clear and well-delineated grouping structure
and consistent, including an introduction, content area, and activity or	for similar elements in every module. For example: • A module introduction
interaction area	and objectives • A Checklist • Reading/Viewing Assignments • Your Lecture
	Content • Third-Party Material • An Assessment Piece with appropriate
	links • A Conclusion

•	TOPIC 1: What is Statistics
To	opic Checklist
	Topic Checklist
То	opic Lecturers
	Lesson 1 What is statistics.pdf
	Lesson Presentation.ppt
То	opic Tutorials
	Class Work 1.docx
	Lesson1 Tutorial.pdf
G	raded Assignments
	Tutorial 1 20 pts

2.2. Topics contain learning objectives and a cohesive module narrative. The purpose of all instructional material is clear

2.2 - Level 5	2.2 - Level 4	2.2 - Level 3	2.2 - Level 2	2.2 - Level 1
Each topic contains learning objectives describing outcomes that are measurable and consistent with the overall topic-	Most topics contain learning objectives describing outcomes that are measurable and consistent with the overall topic-	Most topics contain learning objectives describing outcomes that are somewhat measurable and consistent with the overall	Some topics contains learning objectives describing outcomes that are sometimes measurable and consistent with the overall	Topics do not contain learning objectives describing outcomes that are measurable and consistent with the overall topic-
level objectives.	level objectives.	topic-level objectives.	topic-level objectives.	level objectives.

- Content and activities are tied together by a topic narrative in which both the instructional materials and how those materials are to be used for learning activities are clearly explained.
- Instructional materials and learning activities contribute to the achievement of the stated topic and topic learning objectives or competencies
- Content and activities are tied together by a topic narrative in which both the instructional materials and how those materials are to be used for learning activities are explained.
- Instructional materials and learning activities mostly contribute to the achievement of the stated topic and topic learning objectives or competencies
- Content and activities are somewhat tied together by a topic narrative in which both the instructional materials and how those materials are to be used for learning activities are explained.
- Instructional materials and learning activities somewhat contribute to the achievement of the stated topic and topic learning objectives or competencies
- Content and activities are sometimes tied together by a topic narrative in which both the instructional materials and how those materials are to be used for learning activities are sometimes explained.
- Instructional materials and learning activities sometimes contribute to the achievement of the stated topic and topic learning objectives or competencies...
- Content and activities are not tied together by a topic narrative in which both the instructional materials and how those materials are to be used for learning activities are clearly explained.
- Instructional materials and learning activities do not contribute to the achievement of the stated topic and topic learning objectives or competencies

Elements that Effect 2.2: ELOs and Narration

The presence and the quality in which you have developed the following elements will determine effectiveness of your presentation of ELOs and Narratives in the LMS.

- 1) Assignment Directions
- 2) Topic Narrative
- 3) Topic Introduction
- 4) Topic Conclusion
- 5) Objective Correlation

2.2.1. Assignment Directions

Level 4 (Good)	Level 5 (Excellent)
Assignment directions and guidelines should contain expected submission	Beyond all level 4 recommendations, a quiz added checking on important
formatting requirements, naming conventions, rubrics or grading expectations,	concepts studied in the topic asking whether student understood it or not.
citation requirements, and the specific tool students should use to submit the	
assignment.	

View All Pages

Task 1: Contemporary Work Setting Assignment

Task 1:

Research and prepare a reflective paper of between 1200 to 1500 words on the various generations bely boomers. Generation X, and the Y Generation (millennials), Compare and contrast five differences between the generations. How might these differences impact HRMV What are the challenges and opportunities for the millennials in the current and future job markets?

Contemporary Work Setting: Task 1:

Assignmen

Research and prepare a reflective paper of between 1200 to 1600 words on the various generations bely boomers, Generation X, and the Y Generation (millennials). Compare and contract five differences between the generations. How might these differences impact HRAV What are the challenges and opportunities for the millennials in the current and future job markets?

Due: 20th December 2022,

Dear all, Please note that good presentation of your work is as important as the research you do to get this appointment done, after all you will want your lecturer to award with the deserving marks for the time you have your and the effort you have out.

So please do take your time to read through the following guidelines very carefully.

Addressing the key question of the assignment:

Clearly and effectively responding to the assignment is important!

You must show perfect undestanding of the best practices referred. You must show your mastery by using technical jargons and using them correctly. Do not forget to give referencing where needed. Also remember a lot depends on the presenting of Valid Arguments, analysis of appropriate balent management practices with relevant support detail

Assignment supported by a variety of relevant facts, examples, & illustrations from experience, references to related readings, etc.

You also must make sure that you display good grasp of the language. Use proper grammar and mechanics so your lecturer will find it pleasing to read.

Also you should thoroughly read the general presentation guideline of written components from the general guidelines of the university.

And last but not the least, following the given rubric is important. Your assignment will be marked according to the criteria outlined in the assessment grading criteria (see rubric).

Getting a second opinion.

Once you are done, please do get your work checked by a peer. You will often find you have missed on important points or made some silly errors which a second pair of eyes can always trace out.

Submitting your wo

Most important: Having your work done and failing to submit does not help anyone. We have very strict rules. If you miss on the deadline, you may not get another chance to submit, or in the least, you will be penaleed and may end up losing a mark or 2 just for being LATE!

2.2.2. Topic Narrative

Level 3 (Standard)	Level 4 (Good)	Level 5 (Excellent)
Descriptions and introductions somewhat tie	Beyond level 3 recommendations, the topic employees a creative	Beyond all level 4 recommendations, the
elements of the topic together, articulating	topic narrative, capturing students' attention and tying topic	developer has created an engaging and personal
connections between each piece of	activities, assignments, and objectives together to create a unified	experience by injecting the narrative with
instructional material and activity.	experience	unique experiences and expertise that go
		beyond topic facilitation.



2.2.3. Topic Introduction

Level 3 (Good)	Level 4 (Good)	Level 5 (Excellent)
At this level, topic introduction is present but brief,	A level 4 topic introduction would include a welcome	Beyond all level 4 recommendations, the developer
with simple information about the upcoming	to the topic message, a summary of what material or	should add some additional narrative that articulates
content	information will be covered, and topic-level	the length of each topic and gives key insights to look
	objectives. Topic introductions in video format are a	out for. Topic introductions in video format are a
	great way also to include instructor presence	great way to also include instructor presence but
		should be of the highest quality for a level 5 rating.

View All Pages
Week One Welcome Note:
Welcome All to Your Week One of Public Administration
During this week we will address the following ELOs of the Module.
Explain various definitions of public administration Assess various administrative systems and modes of governance
Week's Topic.
For this week we will look at Topic 1: Public administration as a subject and as a field
Here are the expected Topic Learning Outcomes
Define public administration from a number of perspectives including, political, legal, managerial, occupational, and cultural. (ELO I)
 Discuss the various administrative systems in the Maldives (ELO ii) Explain how public governance varies in different administrative systems (ELO i, ii)
LEARNING ACTIVITIES:
Lecture: Live Lecture supported with presentation slides
Discussion: Administrative systems in Maldives and interpreting public administration definitions
TLOs 1.1, 1.2, 1.3
ASSESMENTS AND RUBRICS
Discussion:
 Discussion Rubric - Not Graded (TLO 1.1 tot 1.3) Quiz on LM5 - Graded (TLO 1.3)
- garage and a constant (and a cop

2.2.4. Topic Conclusion

Level 4 (Good)	Level 5 (Excellent)
A level 4 topic conclusion or round-up includes a summary of the topic and works to explain to students how the topic's content contributes to the large class conversation	Beyond all level 4 recommendations, a topic conclusion pulls out key conversations, questions, or other dynamic student-driven content to highlight.
See Example for 2.2.2	

2.2.5. Objective Correlation

Level 3 (Good)	Level 4 (Good)	Level 5 (Excellent)
Each Topic has objectives listed in the introduction or description field	All Topics have listed objectives which clearly correlate to a topic goal or objective	Beyond all level 4 recommendations, all assignments and activities are clearly correlated to a topic learning objective and tied to an overall module objective or goal. A topic blueprint or correlation table is recommended. Objectives stress relevance by anchor each activity or piece of instruction to real-world issues.
	See Example for 2.2.3	

Criterion 3: Comprehensive Topic Content and Subject Matter Expertise

3.1. Topic content is comprehensive, varied, and communicates subject-matter expertise

3.1 - Level 5	3.1 - Level 4	3.1 - Level 3	3.1 - Level 2	3.1 - Level 1
 Instructional materials make use of a wide variety of content types including developer-created text and/or audio/video presentations. Topics developed with a high percentage of third-party or publisher material (e.g. publisher topic packs) may not be eligible for compensation, or may only be eligible for partial compensation. 	Instructional materials make use of a variety of content types including developer-created text and/or audio/video presentations. Topics developed with a high percentage of third-party or publisher material (e.g. publisher topicpacks) may not be eligible for compensation, or may only be eligible for partial compensation.	 Instructional materials make use of some variety of content types including developer-created text and/or audio/video presentations. Topics developed with a high percentage of third-party or publisher material (e.g. publisher topic packs) may not be eligible for compensation, or may only be eligible for partial compensation. 	Instructional materials make use of a small variety of content types including developer-created text and/or audio/video presentations. Topics developed with a high percentage of third-party or publisher material (e.g. publisher topic packs) may not be eligible for compensation, or may only be eligible for partial compensation.	Instructional materials have no variety of content types including developer-created text and/or audio/video presentations. Topics developed with a high percentage of third-party or publisher material (e.g. publisher topic packs) may not be eligible for compensation, or may only be eligible for partial compensation.
 Instructional material is	 Most instructional material is	 Some instructional material is	 Some instructional material is	 Instructional material is not
comprehensive enough to fulfil	comprehensive enough to fulfil	comprehensive enough to fulfil	comprehensive enough to fulfil	comprehensive enough to fulfil
topic objectives.	topic objectives.	topic objectives.	topic objectives.	topic objectives.
The topic site to be reviewed is at	The topic site to be reviewed is at	The topic site to be reviewed is at	The topic site to be reviewed is at	The topic site to be reviewed is at
the discretion of the reviewer.	the discretion of the reviewer	the discretion of the reviewer	the discretion of the reviewer	the discretion of the reviewer

Elements that Effect 3.1: Content Comprehensiveness and Subject Matter Communication

The presence and the quality in which you have developed the following elements will determine effectiveness of your Content Comprehensiveness and Subject Matter Communication in the LMS

- 1) Content Comprehensiveness
- 2) Content Variety
- 3) Subject-matter expertise

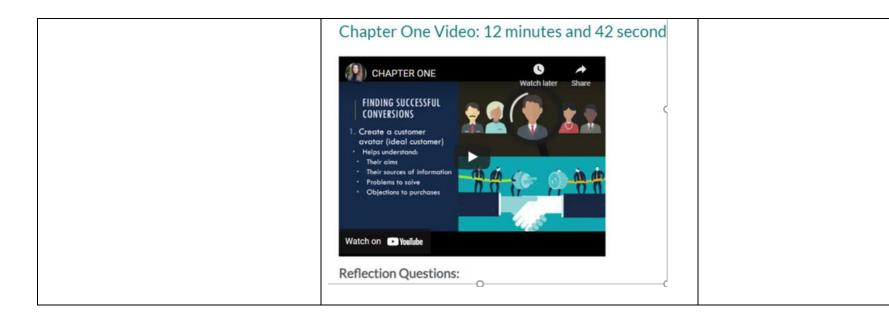
3.1.1. Content Comprehensiveness

512121 Content Comprehensiveness			
	Level 3 (Standard)	Level 4 (Good)	Level 5 (Excellent)

Direct faculty instructional material is present in an	Direct faculty instructional material is present in an	Beyond all level 4 recommendations, the developer
asynchronous modality or planned in a synchronous	asynchronous or synchronous format and is	has provided an exceptional balance of direct
modality and is extensive enough to prepare students to	extensive enough to prepare students to succeed in	faculty instruction and indirect student activities
succeed in the intended learning outcomes of the topic.	the intended learning outcomes of the topic. The	without overloading students with material or
	approximate amount of direct instructional material	resources that do not correlate with stated learning
	and student work match the credit hours of the	objectives or outcomes.
	topic	

3.1.2. Content Variety

Level 3 (Standard)	Level 4 (Good)	Level 5 (Excellent)
The topic employs two to three types of instructional materials such as reading assignments, audio/video/text-based lectures, interactive activities, discussions or group assignments, problem-based learning activities, etc.	Topic employees four to five types of instructional materials such as reading assignments, audio/video/text-based lectures, interactive activities, discussions or group assignments, problembased learning activities, etc. Material is offered across a spectrum of modalities allowing students to read, listen and watch	Beyond all level 4 recommendations, the instructional material includes a variety of authors, sources, and points of view beyond the subject-matter expertise of the primary developer.
	The following video is an introduction for this week's lesson.	



3.1.3. Subject-Matter Expertise

Level 4 (Good)	Level 5 (Excellent)
Typically, to achieve level 4, each topic should contain at least one substantial instructor-created lecture or information piece (video or notes) in addition to the visual aid and other third-party information	Beyond all level 4 recommendations, any media produced should be high-quality productions (fluid content delivery without simply reading; face, voice, and content all visible, with enthusiasm and clear understanding of the material. If text material is presented, the content should be extensive, well-formatted through HTML, and include graphic or multi-media elements.

3.2. Topic content is chunked according to best practices of instructional design.

The presence and the quality in which you have developed the following elements will determine effectiveness of your Chunking or Bundling of Lesson Components and content in the LMS

- 1) Topic Introduction
- 2) Topic Conclusion
- 3) Naming Conventions
- 4) Navigation Guide or Road Map
- 5) Structure of Components

3.2 - Level 5	3.2 - Level 4	3.2 - Level 3	3.2 - Level 2	3.2 - Level 1
 Comprehensive instructional material is chunked into manageable topics that are cognitively appropriate for students. 	Comprehensive instructional material is mostly chunked into manageable topics that are cognitively appropriate for students.	Instructional material is somewhat chunked into manageable topics that are cognitively appropriate for students.	Instructional material is sometimes chunked into manageable topics that are cognitively appropriate for students.	 Instructional material is not chunked into manageable topics that are cognitively appropriate for students. Lecture presentations are not at a
 Lecture presentations are at a	Most lecture presentations are at	Some lecture presentations are at	Some lecture presentations are at	length that is conducive to maintaining learner engagement. The topic does not contain a
length that is conducive to	a length that is conducive to	a length that is conducive to	a length that is conducive to	
maintaining learner engagement.	maintaining learner engagement.	maintaining learner engagement.	maintaining learner engagement.	
 A narrative exists that articulates	 A narrative exists that articulates	Some narrative exists that	A minimal narrative exists that	narrative that articulates a relationship among topic objectives, instructional material, and student success
a clear relationship among topic	a relationship among topic	articulates a relationship among	articulates a relationship among	
objectives, instructional material,	objectives, instructional material,	topic objectives, instructional	topic objectives, instructional	
and student success	and student success	material, and student success	material, and student success	

Elements that Effect 3.2: Chunking Content according to Best Practices

Elements that can impact this criteria are:

Criteria 3.2.1: Topic Introduction: Criteria 2.2.3: Topic Introduction

Criteria 3.2.2: Topic Conclusion: Criteria 2.2.4: Topic Conclusion

Criteria 3.2.3: Naming Conventions: Criteria 2.1.4: Naming Conventions

Criteria 3.2.4: Navigation Guide or Road Map: Criteria 2.1.5: Navigation Guide or Road Map

Criteria 3.2.5: Structure of Components: Criteria 2.1.6: Structure of Components

3.3. Topic design takes full advantage of appropriate tools and media, which are current, supported, and readily obtainable.

The presence and the quality in which you have developed the following elements will determine effectiveness of your Multimedia in the LMS

- 1) Content Item Descriptions
- 2) Feedback Statements
- 3) Gradebook
- 4) Hardware and Software Requirements
- 5) Intelligent Agents and Release Conditions
- 6) Interactive activities (Discussions, Chats, Synchronous Activities
- 7) Interactive Media
- 8) Media Hosting
- 9) Media Length
- 10) Media Recording Quality
- 11) News Tool
- 12) Rubrics

Structure of Components

3.3 - Level 5	3.3 - Level 4	3.3 - Level 3	3.3 - Level 2	3.3 - Level 1
Tools such as news items,	 Most tools such as news items,	Some tools such as news items,	Few tools such as news items,	Tools such as news items,
discussions, assessments,	discussions, assessments,	discussions, assessments,	discussions, assessments,	discussions, assessments,
checklists, rubrics, intelligent	checklists, rubrics, intelligent	checklists, rubrics, intelligent	checklists, rubrics, intelligent	checklists, rubrics, intelligent
agents, etc. are used	agents, etc. are used	agents, etc. are used	agents, etc. are used	agents, etc. are not used
appropriately to support the topic	appropriately to support the topic	appropriately to support the topic	appropriately to support the topic	appropriately to support the topic
objectives.	objectives.	objectives.	objectives.	objectives.
 Software and audio/visual	Software and audio/visual	Some software and audio/visual	Few software and audio/visual	Software and audio/visual
hardware requirements are up-to-	hardware requirements are up-to-	hardware requirements are up-to-	hardware requirements are up-to-	hardware requirements are not
date and do not extend beyond	date and do not extend beyond	date and do not extend beyond	date and do not extend beyond	up-to-date and possibly extend

- basic sound cards, speakers, and video players unless needed to meet topic goals and objectives. Any special requirements should be communicated to the student in advance.
- Audio and video materials are hosted and streamed outside of the Learning Management System, using hosting services such as YouTube.
- Multimedia materials are high quality without audio or video disturbances. Multimedia file length is adequate to meet topic goals without being too large to restrict users' ability to download the file on computers with lower bandwidth.
- basic sound cards, speakers, and video players unless needed to meet topic goals and objectives. Any special requirements should be communicated to the student in advance.
- Most audio and video materials are hosted and streamed outside of the Learning Management System, using hosting services such as YouTube.
- Multimedia materials are mostly high quality without audio or video disturbances. Multimedia file length is adequate to meet topic goals without being too large to restrict users' ability to download the file on computers with lower bandwidth
- basic sound cards, speakers, and video players unless needed to meet topic goals and objectives. Any special requirements should be communicated to the student in advance.
- Some audio and video materials are hosted and streamed outside of the Learning Management System, using hosting services such as YouTube.
- Multimedia materials are somewhat high quality without audio or video disturbances.
 Multimedia file length is somewhat adequate to meet topic goals without being too large to restrict users'
- basic sound cards, speakers, and video players unless needed to meet topic goals and objectives. Any special requirements should be communicated to the student in advance.
- Few audio and video materials are hosted and streamed outside of the Learning Management
 System, using hosting services such as YouTube
- Multimedia materials are sometimes high quality without audio or video disturbances.
 Multimedia file length is sometimes adequate to meet topic goals without being too large to restrict users' ability to download the file on computers with lower bandwidth
- beyond basic sound cards, speakers, and video players unless needed to meet topic goals and objectives. Any special requirements should be communicated to the student in advance.
- Audio and video materials are not hosted and streamed outside of the Learning Management
 System, using hosting services such as YouTube
- Multimedia materials contain audio or video disturbances.
 Multimedia file length is not adequate to meet topic goals without being too large to restrict users' ability to download the file on computers with lower bandwidth

Elements that Effect 3.3: Use of Media and Media Tools

3.3.1. Content Item Descriptions

Level 4 (Good)	Level 5 (Excellent)
Use the description field to embed the assignment guidelines and submission instructions. This way, the instructions appear wherever the assignment is embedded and will eliminate the need for duplication	Beyond all level 4 recommendations, all description fields, especially for assignments and activities, should be formatted consistently and utilize LMS smart-links to associate appropriate resources.
See Example 2.1.4	

3.3.2. Feedback Statements

Level 4 (Good)	Level 5 (Excellent)
The topic includes detailed and transparent descriptions of what type of	Beyond all level 4 recommendations, developer feedback statements make it clear that
feedback students can expect for each activity or assignment. The	the students can expect comprehensive and timely feedback in written or audio/video
descriptions include when the student can expect feedback to be available,	formats for each assignment.
how the feedback will be presented and how the student can access it. For	

more complex feedback methods (Word track changes, Turnitin Grademark, etc.) a video guide is helpful	

3.3.3. Gradebook

Level 3 (Standard)	Level 4 (Good)									Level 5 (Excellent)	
The gradebook should consistently match the naming conventions and point structure listed in the syllabus. Bonus items and other information should be limited and transparent.	Beyond matching naming conventions and consistent point structures, all graded activities should be correctly linked to the grade items.										
	Gradebook • View • Actions Gradebook • View • Actions	Totalasi + Vieu + Adissi + Adi						*			
	Q Sort States										
	SuletNane	Suberthere Modeling to Named Andrées Para Brook lange Signity Medicales took Witer subpress Construere: Find Survivals One 10 One 61 One 61 One 61 One 62 One 61 One 62 On									
	Marijam Busana LCSG 2021/0480 0481, 0482	7 19	66.67% 93.33%	8	70%		665%	80% 00W		@ 72.86% @ mr.cov	
	Najee	10	72.23 N 80%	10	100%		93.33% 80%	10%		§ 9143%	
	Ibrahim Naeen									<u>()</u> -	
	AHMED SHAHEEN Marian Sharra	8	83.3%	6	80%		83.3%	6%		@ 72.86%	
	Majora Secret 10 66,0% 9 100% - 66,0% 90% - 6,99% Majora Secret 9 75,00% 7 90% - 75,00% 70% - 6,74,74%										
								.44		⊎- A1/4	

3.3.4. Hardware and Software Requirements

Level 3 (Standard)	Level 4 (Good)	Level 5 (Excellent)
Software and audio/video hardware requirements are up-to-date and do not extend beyond basic sound cards, speakers, and video players unless needed to meet topic goals and objectives. Any special requirements should be communicated to the student in advance.	Beyond listing hardware and software requirements, each requirement is explained in detail with non-technical terms. Resources, guides, and support options are easily accessible.	Beyond all level 4 recommendations, resources, and guides for each hardware and software requirement are explicitly demonstrated. In particular, any requirements beyond typical supported technology include high-quality, instructor-created video guides going over access, installation, and common trouble-shooting options.

3.3.5. Intelligent Agents and Release Conditions

Level 4 (Good)	Level 5 (Excellent)
Intelligent agents can be easily utilized to automate certain messages to	More advanced intelligent agents and release conditions can help students stay on track
students, helping them stay on track. A good first intelligent agent notifies	by automating the opening and closing of information. For example, topic 2 may not
students who have not logged into a topic in a certain number of days	open until a student has mastered topic 1. These agents can give the students a more
	adaptive learning experience.

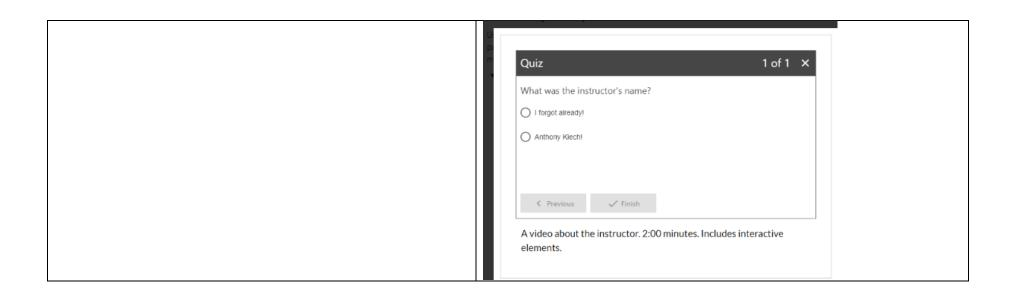
Module 1 - 1920s - 1950s ↓ Due January 24 at 11:59 PM Starts Jan 18, 2021 9:00 AM All conditions must be met Receives greater than or equal to 100 % on the quiz: Course Information Quiz

3.3.6. Interactive Activities (Discussions, Chats, Synchronous)

Level 3 (Standard)	Level 4 (Good)	Level 5 (Excellent)
Discussion boards exist and provide some opportunities for student-to-student communication.	Discussion board prompts are consistent and designed to foster interaction and engagement	The discussion boards are lively and have good activity. The instructor communicates through feedback and the discussion board. Video or audio modalities in the discussion forum are encouraged through Video Note, Panopto, or other media means.

3.3.7. Interactive Media

Level 4 (Good)	Level 5 (Excellent)
Use interactive questions or elements on videos to engage students, test	In addition to level 4 recommendations, add comprehensive feedback to questions to
knowledge, and track participation. Interactive elements can often be	allow for more immediate feedback as students test their knowledge.
placed on instructor-created videos and third-party media.	



3.3.8. Media Hosting

Level 4 (Good)	Level 5 (Excellent)
Audio and video materials are hosted and streamed outside of the Learning Management System, using appropriate hosting services such as Panopto, YouTube, or other MIC Online approved services. Materials are fully accessible and transcripts are provided.	Beyond all level 4 recommendations, audio material is closed captioned and media uses a consistent embed method, format, and well-designed thumbnails, persistent student experience. Usage analytics can be collected to identify participating students if needed.

3.3.9. Media Length

Level 4 (Good)	Level 5 (Excellent)	
Multimedia materials are of appropriate length to fit the requirement of the content in terms of depth and credits allowed	Beyond the Level 4 recommendations, media uses good production values and consistent themes including titles, thumbnails, lower-thirds, etc.	

3.3.10. Media Recording Quality

Level 4 (Good)	Level 5 (Excellent)
Recordings must of good quality without disturbances	All multimedia materials are recorded at the highest audible and visual quality. Media uses good production values and consistent themes including titles, thumbnails, lower-thirds, etc.

3.3.11. News Tool

Level 3 (Standard)	Level 4 (Good)	Level 5 (Excellent)
A few news items are used throughout the semester to notified students of important information. New items are sparse and bland.	The news tool should announce changes, upcoming topics, or due dates and highlight other key information that can also be found in the content area. New information should not reside in the News tool alone as students can easily hide it from their feed.	Beyond all Level 4 recommendations, news announcements should be consistent and eye-catching, utilizing multimedia such as video, graphics, and LMS intelligent links allowing students to jump to associated content items, assignments, etc.
	First thing's first: Thank you for your participation in the introduction discussion board! I appreciate the time each of you spent to post your videos. Module 2 will be the first module of instruction for this course. Over the course of this week. I want you to spend some time analyzing the you webbites the visited in the Module 2 content module. First, you'll be introduced to Mayer's 12 Principles of Design for Multimedia Learning the you webbites the visited in the Module 2 content module. It is not the professional and scholastic roles. I want you to take a moment to reflect on a time where you've ast in a class or in a presentation and fest unconfortable for the speaker/presenter. Maybe that person was reading from the sidles (my #2 pto preved 0.7 maybe the sidles were filled with text that was too small to read. Either way and for one reason or another, the presentation was probably unsuccessful due to a volution in one or more of Mayber's principles. A human brain is an amazing machine. But, each machine has its limits. Mayer's Redundancy principle cautions us to limit our information to two channels. What does that mean exceptly first sure you can apper that, for the most part, we are capable of multi-taking. Have you considered the presentation where the presenter was reading developed to the presentation where the presenter was reading developed from the sides. What did your ordice? A store plot, you were either listening the this park of the presentation where the presenter was reading directly from the sides. What did your ordice? A store plot, you were either listening the thing developed the presentation where the presenter was reading developed to your address and the ways that you present to your address and the ways that you present to your address and the ways that you present to your beast one or the many reasons you must consider the information you present to your address and the ways that you present to your be assignment and visit the Inkis provided in Module 2. Noull be asked to identif	

3.3.12. Rubrics

Level 4 (Good)	Level 5 (Excellent)
A rubric or assignment grading criteria should be identified for each assignment and easily linked or associated with the activity.	Beyond level 4 recommendations, rubrics should be constructed using the integrated and interactive LMS rubric tool. All rubrics' point values should be aligned throughout the topic, including the syllabus, learning activity, rubric, and grade book.

Criterion 4

4.1. Assessment methods are varied and provide multiple opportunities for students to measure their progress.

4.1 - Level 5	4.1- Level 4	4.1- Level 3	4.1- Level 2	4.1- Level 1
Learning outcomes are assessed on a continuous basis through quizzes, group and individual projects, take-home tests, openbook exams, and/or other assessment means applicable to the particular topic. Topic includes a clear and detailed statement regarding the method, timing and tools used by the instructor to provide feedback on assignments and activities. Assessments and activities help measure the student's degree of competency in relation to topic objectives	Learning outcomes are assessed frequently through quizzes, group and individual projects, take-home tests, open-book exams, and/or other assessment means applicable to the particular topic. Topic includes a general statement regarding the method, timing and tools used by the instructor to provide feedback on assignments and activities. Assessments and activities help measure the student's degree of competency in relation to topic objectives.	Some tools such as news items, Learning outcomes are assessed intermittently through quizzes, group and individual projects, take-home tests, open-book exams, and/or other assessment means applicable to the particular topic. Topic includes a general statement regarding the method, timing and tools used by the instructor to provide feedback on assignments and activities. Assessments and activities help measure the student's degree of competency in relation to topic objectives	Learning outcomes are rarely assessed through quizzes, group and individual projects, takehome tests, open-book exams, and/or other assessment means applicable to the particular topic	Learning outcomes are not assessed on a continuous basis through quizzes, group and individual projects, take-home tests, open-book exams, and/or other assessment means applicable to the particular topic. Topic does not include a statement regarding the method, timing and tools used by the instructor to provide feedback on assignments and activities. Assessments and activities do not help measure the student's

		degree of competency in relation to topic objectives

Elements that Effect 4.1: Varied and Multiple Assessment Methods

The presence and the quality in which you have developed the following elements will determine effectiveness of Assesmensts in the LMS


- 1) Assignment Spacing
- 2) Low-Stakes Knowledge Checks
- 3) Support Options

4.1.1. Assignment Spacing

Level 4 (Good)	Level 5 (Excellent)	
Assignments are spaced throughout the semester, and feedback is provided promptly, allowing students to accurately gauge their progress and opportunities for topic correction if needed.	Beyond all level 4 recommendations, multiple opportunities exist for automatic and detailed feedback. For example, multiple-choice quiz answers contain contextual information about how why the student might have been wrong and where they can find the information in the topic.	

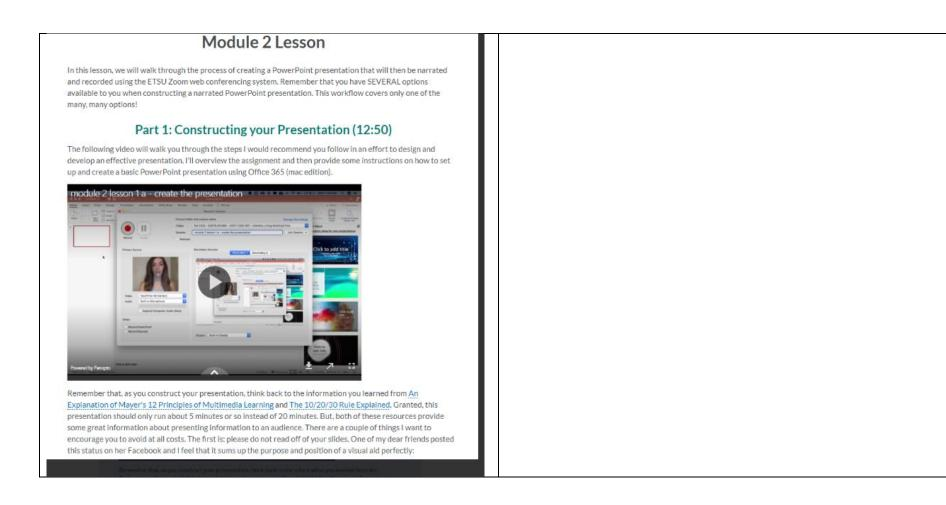
4.1.2. Low-Stakes Knowledge Checks

Level 4 (Good)	Level 5 (Excellent)
Implement some low-stakes "check your understanding" quizzes (ungraded or	Beyond level 4 recommendations, all assignment or activity types have multiple
additional credit) to ensure that topic material is being interpreted correctly. Low-	and diverse opportunities to practice and receive feedback through the topic. This
stakes knowledge checks are best paired with immediate (often automatic)	might take the form of practice tests, draft assignment options, or progressive
feedback	papers.



4.1.3. Support Options

Level 4 (Good)	Level 5 (Excellent)
Technology services and support options are posted clearly, with detailed action plans for common issues such as an internet connection or power failure during a test. The instructor is always the first point of contact for technical problems, followed by the ITS Help Desk	Beyond all level 4 recommendations, proactive support steps are potent. They may include video walkthroughs of what to do if there are issues and contextual resources such as the library, writing center, counseling and advising centers, etc.



Criterion 4.2: Assignment expectations are explicitly communicated, including detailed submission directions.

The presence and the quality in which you have developed the following elements will determine effectiveness of Assessments in the LMS

- 1) Assignment Directions
- 2) Assignment Examples
- 3) Feedback Statements
- 4) Gradebook

5) Rubrics

4.2 - Level 5	4.2- Level 4	4.2- Level 3	4.2- Level 2	4.2- Level 1
 Topic includes a clear and detailed statement regarding the method and tools used by students to submit assignments, including location of assignment submission (typically the topic dropbox), any file type requirements, etc. Assignments include detailed expectations such as rubrics and/or examples. Practice tests are included to help students become familiar with the Learning Management System assessment tool before an actual test. Guides, instructions and/or demonstrations for required software, hardware, or services are provided. 	 Topic includes a somewhat detailed statement regarding the method and tools used by students to submit assignments, including location of assignment submission (typically the topic dropbox), any file type requirements, etc. Most assignments include detailed expectations such as rubrics and/or examples. Practice tests are included to help students become familiar with the Learning Management System assessment tool before an actual test. Guides, instructions and/or demonstrations for required software, hardware, or services are mostly provided 	 Topic includes a general statement regarding the method and tools used by students to submit assignments, including location of assignment submission (typically the topic dropbox), any file type requirements, etc. Some assignments include detailed expectations such as rubrics and/or examples. Practice tests are not included to help students become familiar with the Learning Management System assessment tool before an actual test. Guides, instructions and/or demonstrations for required software, hardware, or services are sometimes provided 	 Topic statements regarding the method and tools used by students to submit assignments, including location of assignment submission (typically the topic dropbox), any file type requirements, etc. are unclear. Few assignments include detailed expectations such as rubrics and/or examples. Practice tests are not included to help students become familiar with the Learning Management System assessment tool before an actual test. Guides, instructions and/or demonstrations for required software, hardware, or services are rarely provided 	 Topic does not include a clear and detailed statement regarding the method and tools used by students to submit assignments, including location of assignment submission (typically the topic dropbox), any file type requirements, etc. Assignments do not include detailed expectations such as rubrics and/or examples. Practice tests are not included to help students become familiar with the Learning Management System assessment tool before an actual test. Guides, instructions and/or demonstrations for required software, hardware, or services are not provided


Elements that Effect 4.2 Communicating Assignments

Elements that can impact this criteria are:

Criteria 4.2.1: Assignment Directions: Refer to Criteria 2.2.1: Assignment Directions

Criteria 4.2.2: Assignment Examples

Level 5 (Excellent)
Beyond all level 4 recommendations, assignment directions should include
technical example submissions (not necessarily assignment examples) and
opportunities to practice. Video walkthroughs can be very helpful here but should
be done to the highest quality for an excellent rating.



Criteria 4.2.3: Feedback Statements: Refer to Criteria 3.3.2 Feedback Statements

Criteria 4.2.4: Gradebook: Refer to Criteria 3.3.3: Gradebook

Criteria 4.2.5: Rubrics: Refer to Criteria 3.3.12: Rubrics

Criterion 5.1 Topic clearly demonstrates instructor presence.

The presence and the quality in which you have developed the following elements will determine effectiveness of Assesmensts in the LMS

1) Assignment Spacing

- 2) Topic Narrative
- 3) Topic Welcome Announcement
- 4) Instructor Presence and Engagement
- 5) Interactive Activities (Discussions, Chats and Synchronous Activities)
- 6) Topic Introduction
- 7) Subject Matter Expertise

5.1 - Level 5	5.1 - Level 4	5.1 - Level 3	5.1 - Level 2	5.1 - Level 1
An introduction sets the tone for the topic by establishing instructor presence, providing an overview of the topic, and initiating a positive learning environment.	An introduction sets the tone for the topic by establishing instructor presence, providing an overview of the topic, and initiating a positive learning environment.	An introduction somewhat sets the tone for the topic by establishing instructor presence, providing an overview of the topic, and initiating a positive learning environment.	An introduction is present in the topic that somewhat establishes instructor presence, but does not provide an overview of the topic or initiate a positive learning environment.	No introduction is present in the topic to establish the instructor presence, provide an overview of the topic, or initiate a positive learning environment. Instructor never interacts with
 Instructor frequently and consistently interacts with students, provides timely feedback on assignments, and gives opportunities for q/a. Not this list is not exhaustive, as there are additional ways to add presence to a topic. The developer has authored a 	 Instructor frequently interacts with students, provides timely feedback on assignments, and gives opportunities for q/a. Not this list is not exhaustive, as there are additional ways to add presence to a topic. The developer has authored a narrative that demonstrates the 	 Instructor sometimes interacts with students, provides timely feedback on assignments, and gives opportunities for q/a. Not this list is not exhaustive, as there are additional ways to add presence to a topic. The developer has authored a limited narrative that 	 Instructor rarely interacts with students, provides timely feedback on assignments, and gives opportunities for q/a. Not this list is not exhaustive, as there are additional ways to add presence to a topic. The developer has not authored a narrative that demonstrates the 	students, provides timely feedback on assignments, and gives opportunities for q/a. Not this list is not exhaustive, as there are additional ways to add presence to a topic. The developer has not authored a narrative that demonstrates the instructor's teaching style, subject
narrative that clearly demonstrates the instructor's teaching style, subject matter expertise, and clearly explains the relevancy of each topic throughout the topic.	instructor's teaching style, subject matter expertise, and explains the relevancy of each topic throughout the topic	demonstrates the instructor's teaching style, subject matter expertise, and explains the relevancy of each topic throughout the topic	instructor's teaching style, subject matter expertise, and explains the relevancy of each topic throughout the topic	matter expertise, and explains the relevancy of each topic throughout the topic

Elements that Effect 5.1: Demonstrating Instructor Presence

Criteria 5.1.1. Assignment Spacing: Refer to Criteria 4.1.1. Assignment Spacing

Criteria 5.1.2. Topic Narrative: Refer to Criteria 2.2.2. Topic Narrative

Criteria 5.1.3. Topic Welcome Announcement 2.1.3: Refer to Criteria. Module Welcome Announcement

Criteria 5.1.4. Instructor Presence and Engagement

Level 4 (Good)	I	Level 5 (Excellent)

It is recommended to demonstrate presence in a variety of ways. For example, a Beyond all Level 4 recommendations, a level 5 rating would include high-quality, welcome announcement, both to the topic and each topic, feedback on instructor-led subject matter demonstrations, lectures, information offerings, or assignments throughout the topic, abundant use of announcements through the interactive discussions. We recommend either live, synchronous sessions or video news tool, participation in discussions, and a narrative that clearly demonstrates recordings to more easily include non-verbal cues and enthusiasm for the subject. the instructor's subject matter expertise. Note: this list is not exhaustive, as there are additional ways to add presence to a topic Help!!! Q/A ~ Ask the Class If you have a question, post it here. It is likely that other people in the class have also asked that question and can share their experience with you. The question can be related to the course content, the animation and game industry, the Digital Media department, or anything else that is pertinent to the class. I will answer the common and unanswered questions in the weekly news video posted at the beginning of the week. But if other students in the class have input, chime in. This is a great place to explore new topics and to flex your own problem-solving skills. If your question is urgent, email the instructor -- I check my email more

Criteria 5.1.5. Interactive Activities (Discussions, Chats, Synchronous): Refer to Criteria 3.3.6 Interactive Activities (Discussions, Chats, Synchronous)

Criteria 5.1.6. Topic Introduction: Refer to Criteria 2.2.3 Topic Introduction

Criteria 5.1.7. Subject-Matter Expertise: Refer to Criteria 3.1.3: Subject Matter Expertise

Criterion 5.2 Topic fosters student/student and student/faculty interaction.

The presence and the quality in which you have developed the following elements will determine effectiveness of Assesmensts in the LMS

- 1) Interactive Activities (Discussions, Chats and Synchronous Activities)
- News Tool

5.2 - Level 5	5.2 - Level 4	5.2 - Level 3	5.2 - Level 2	5.2 - Level 1
 Learning activities foster instructor-student, student- 	Most learning activities foster instructor-student, student-	Some learning activities foster instructor-student, student-	Learning activities do not foster instructor-student, student-	• Learning activities are not present in the topic.

content and	student-student
interaction	

- Student participation and attendance is defined, including how early semester progress reporting and attendance reporting will be determined. A mechanism for measuring quality and quantity is provided.
- Students have a wide range of opportunities to interact through a robust discussion forum, chat sessions, audio conferencing or group projects..
- Topic interaction requirements and expectations are clear and include rubrics and/or examples.

- content and student-student interaction.
- Student participation and attendance is defined and a mechanism for measuring quality and quantity is provided.
- Students have opportunities to interact through a robust discussion forum, chat sessions, audio conferencing or group projectsTopic interaction requirements and expectations are somewhat clear and include rubrics and/or examples
- content and student-student interaction.
- Student participation and attendance is defined.
- Students have some opportunities to interact through a robust discussion forum, chat sessions, audio conferencing or group projects..
- Topic interaction requirements and expectations are clear, but no rubrics are provided

- content and student-student interaction.
- Student participation and attendance is not defined.
- Students have limited or no opportunities to interact through a robust discussion forum, chat sessions, audio conferencing or group projects.
- Topic interaction requirements and expectations are unclear, but no rubrics are not provided

- Student participation is not defined.
- Students have no opportunities to interact

Elements that Effect 5.2: Many-way interactions

Criteria 5.2.1. Interactive Activities (Discussions, Chats, Synchronous): Refer to Criteria 3.3.6 Interactive Activities (Discussions, Chats, Synchronous)

Criteria 5.2.2. News Tool: Refer to Criteria 3.3.11 News Tools